TOWELRADS **PERLO**





The Perlo Designer Towel Rail offers a unique sense of style which is created due its contrasting flat panel horizontal bars with its sleek cylindrical vertical bars. Available in four colours to choose from, there is a colour variation to suit the interior of any home.

Safety tested at 13 bar pressure.

Normal household pressure is well under 5 bar.







1-2 Day Delivery



FEATURES AND BENEFITS

- This product can also be fitted with an electric dual fuel element.
- Stocked in Chrome, White, Black and Anthracite finishes.
- · Contemporary take on a traditional towel rail.
- Available in a range of contemporary colours to order.

JULY 2024 A1

TECHNICAL DATA

PERLO

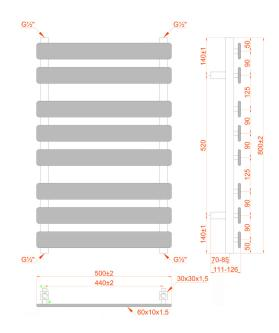
Colour	Height	Length	Product Code	Output at ΔT50k	
				Watts	BTU
Chrome	800	500	120905	250	853
	1200	500	120907	339	1157
	1500	500	120912	411	1402
White	800	500	120913	398	1358
	1200	500	120914	535	1825
	1500	500	120916	656	2238
Black	800	500	120902	398	1358
	1200	500	120903	535	1825
	1500	500	120904	656	2238
Anthracite	800	500	120800	398	1358
	1200	500	120801	535	1825
	1500	500	120802	656	2238

JULY 2024 A1

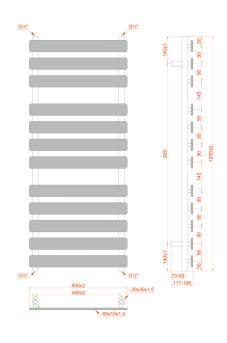
TECHNICAL DIAGRAMS

PERLO


800X500MM

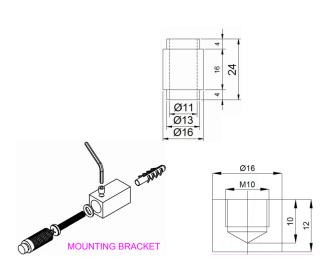


1200X500MM



1500X500MM





JULY 2024 A1