## TOWELRADS **HORTON**





The Horton is a simple and effective design with open bars for maximum towel storage space.

This rail can be mounted left or right and being available in over 12 different colour finishes, including Rose Gold, Slate Grey, Black and Silver; it's sure to suit any space.

Safety tested at 13 bar pressure.

Normal household pressure is well under 5 bar.





central heating and electric fuel sources



1-2 Day Delivery



Available in variety of RAL colours

## **FEATURES AND BENEFITS**

- · Can be mounted facing left or right.
- Modern & stylish design.
- · This product can also be fitted with an electric dual fuel element.
- · Available in a range of contemporary colours.

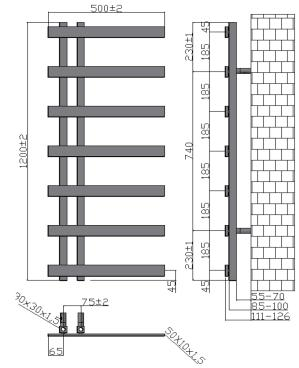
JANUARY 2022 A1

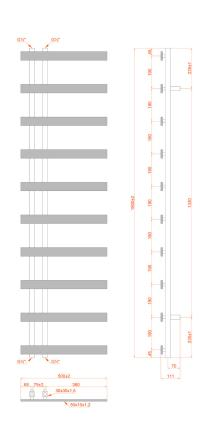
## **HORTON**

Colour	Height	Length	Depth	Product Code	Output at $\Delta T50k$	
					Watts	BTU
Chrome	1200	500	105-120	128028	263	897
Black	1200	500	105-120	120884	385	1314
	1800	500	105-120	120885	550	1877
Anthracite	1200	500	105-120	120886	385	1314
	1800	500	105-120	120887	550	1877

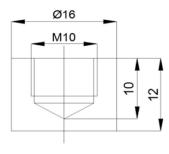
## TECHNICAL DIAGRAMS HORTON

1200×400MM CONFIGURATION





1800x500MM CONFIGURATION



BRACKET PIN Ø16

JANUARY 2022 A1 -