TOWELRADS **PERLO**





The Perlo Designer Towel Rail offers a unique sense of style which is created due its contrasting flat panel horizontal bars with its sleek cylindrical vertical bars. Available in three colours to choose from, there is a colour variation to suit the interior of any home.

Safety tested at 13 bar pressure.

Normal household pressure is well under 5 bar.







1-2 Day Delivery



FEATURES AND BENEFITS

- This product can also be fitted with an electric dual fuel element.
- Stocked in Chrome, White and Anthracite finishes.
- · Contemporary take on a traditional towel rail.
- Available in a range of contemporary colours to order.

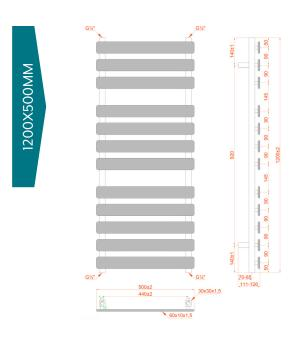
JANUARY 2022 A1

PERLO

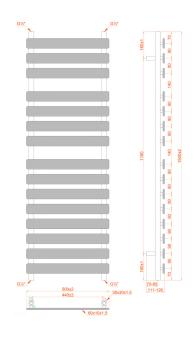
Colour	Height	Length	Product Code	Output at ΔT50k	
				Watts	BTU
Chrome	800	500	120905	250	853
	1200	500	120907	339	1157
	1500	500	120912	411	1402

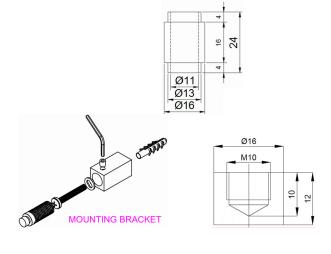
TECHNICAL DIAGRAMS PERLO

60x10x1,5



1500X500MM





JANUARY 2022 A1